


## o Design


## **Amenities**

## **Location**

## 64 Floor Plates

## os Contact





# Next. Level.

### THE FUTURE OF OFFICE IS HERE.

The Offices at 11W present a unique workspace opportunity that puts forward-looking companies at the confluence of design, technology, and wellness. This sought-after location lies at the very epicenter of Downtown Portland's West End neighborhood, home to some of the city's most acclaimed dining and shopping. 11W offers a dynamic mix of office space, luxury residences, and retail, bringing 24/7 activation to this most coveted address.



## Office Highlights

### DESIGN

- Signature architecture by ZGF
- Up to 20,000 square foot floor plates
- 13'-17' floor-to-floor height
- Innovative exterior glass wall system provides indoor-outdoor aesthetic
- Private balconies on every floor
- Flexible design for single- or multi-floor tenants
- Exterior signage opportunities
- Targeting LEED Platinum
- Active, curated ground floor retail

### WELLNESS

- MERV13 filters and bipolar ionization
- Dedicated outside air supply system
- High-efficiency VRF HVAC
- Floor-to-ceiling windows
- Operable windows and sliding glass exterior walls
- Dedicated office gym, yoga room, and locker rooms
- Touchless fixtures and controls

### SECURITY

- Dedicated office entry and amenities
- Secured, attended office lobby
- Located in private West End Cleaning and Security District
- Underground, reserved parking
- Secured bike parking facility with showers
- 24-hour onsite security and patrols



GENE SANDOVAL

Partner, ZGF Architects

"11W is being designed and built as the most functional, forward-thinking mixed-use building in the city. The level of architecture, detail, materials, and amenities is simply unmatched."







## Office. Elevated.

### SIGNATURE DESIGN BY ZGF

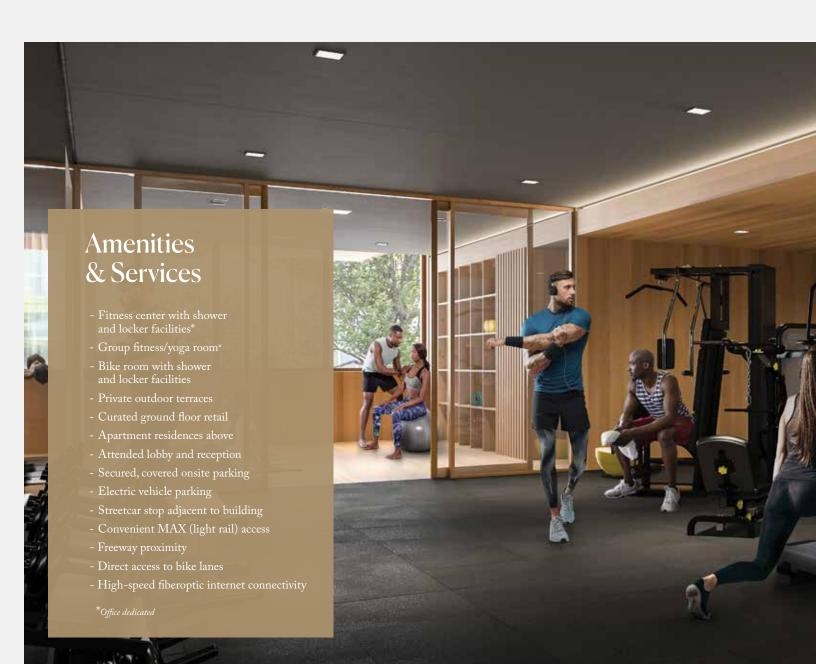
Outside, 11W stands as an architectural statement, featuring an intricate exterior design by the renowned team at ZGF. The aesthetics and attention to detail are unparalleled in the city of Portland – highlighted by the distinct articulated metal exterior engineered in Japan specifically for 11W.


Inside, the building offers an incredible amenity collection with a mix of spaces to retreat, gather, work out and replenish. It's as much a place to revive as it is a place to work, giving tenants and staff a truly unique place to collaborate and innovate.




"Productivity and wellness inspired every component of The Offices at 11W, especially the amenity spaces, which facilitate an active lifestyle for tenants.

There are also unique synergies within the building between the office, retail, and residential – each enhancing the others to make the entire building more than the sum of its parts."








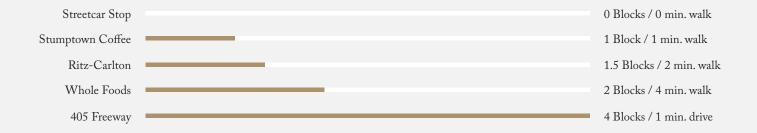
## Central. Connected.


### ABUNDANCE MEETS ACCESSIBILITY

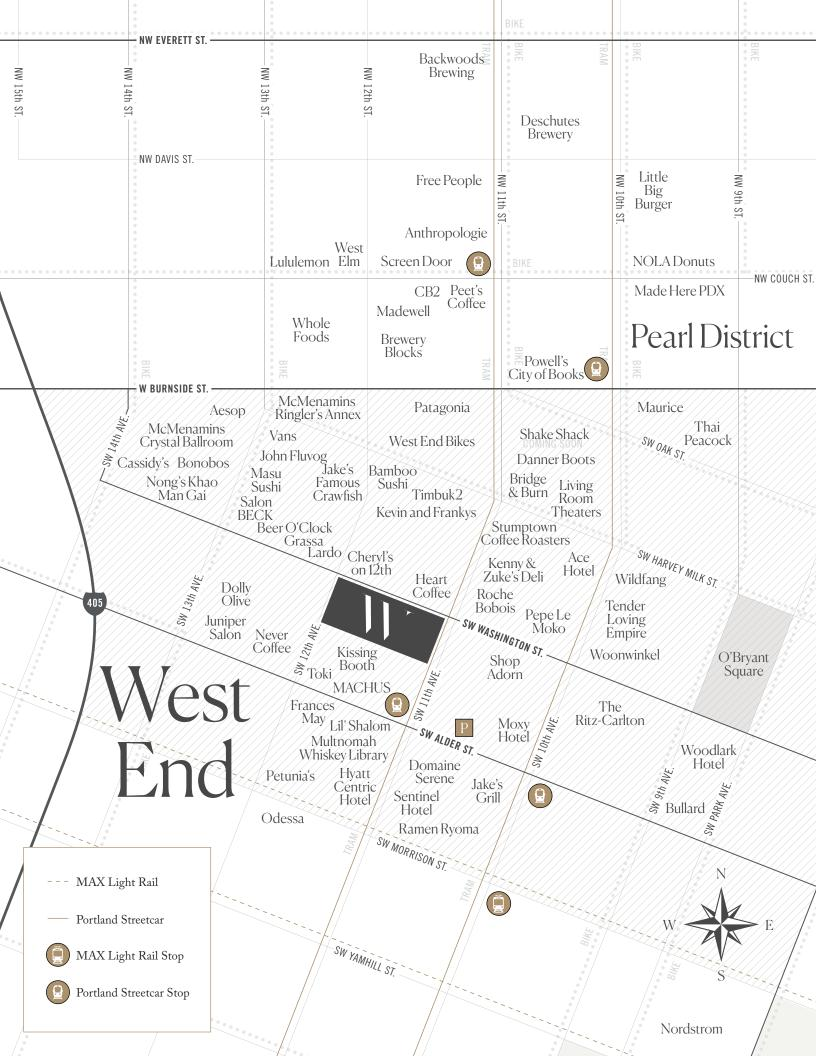
11W is located in the heart of the West End, a location that is incredibly walkable and home to some of the city's best retail, cafes, and local destinations. The before, during, and after-work hotspots that define the culture of Portland are literally right outside your front door. It's a coveted address conveniently connected throughout downtown by bike, rail, and car for commuters near and far.



## The City At Your Door



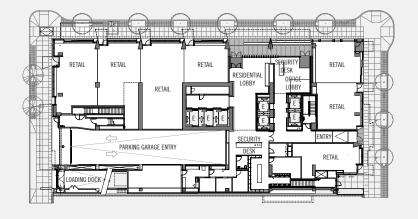




## ezzanine

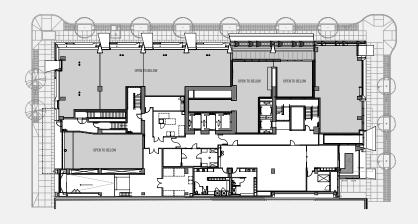
### HIGHLIGHTS

- Dedicated office lobby
- Concierge/security desks
- Parking shuttle elevators
- Dedicated office tower elevators
- Retail



### HIGHLIGHTS

- State-of-the-art fitness center\*
- Group fitness/yoga room\*
- Showers and lockers\*
- Indoor dog wash/run facility
- Loading dock & trash room access

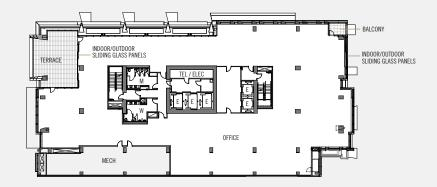


## evel 2

## ~16,874 Sq. Ft.

## HIGHLIGHTS

- 14'6" floor-to-floor height
- Operable windows
- Sliding glass wall system
- Dedicated balcony and terrace
- Multi-floor design option

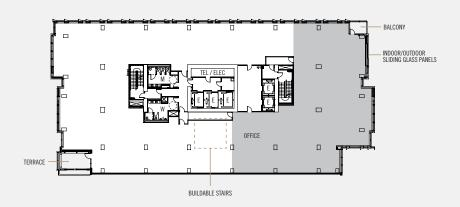


## evel 5

## ~11,743 Sq. Ft.

### HIGHLIGHTS

- 13' floor-to-floor height
- Operable windows
- Sliding glass wall system
- Dedicated terrace
- Multi-floor design with option to add interconnecting stairs



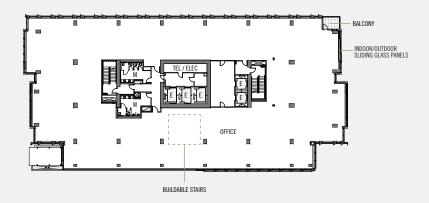
<sup>\*</sup>Office dedicated

## Level 4

## ~19,528 Sq. Ft.

## HIGHLIGHTS

- 13' floor-to-floor height
- Operable windows
- Sliding glass wall system
- Dedicated balcony
- Multi-floor design with option to add interconnecting stairs

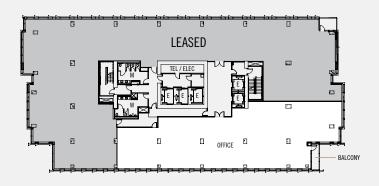


## Level 5

## ~6,215 Sq. Ft.

## HIGHLIGHTS

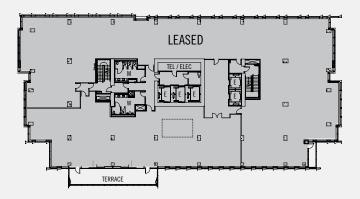
- 13' floor-to-floor height
- Operable windows
- Dedicated balcony



## evel 6

### HIGHLIGHTS

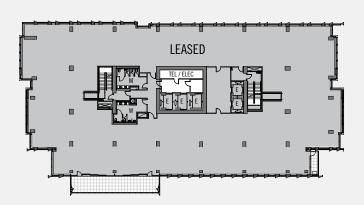
- 13' floor-to-floor height
- Operable windows
- Sliding glass wall system
- Dedicated terrace




## Level 7

### HIGHLIGHT

- 17' floor-to-floor height
- Operable windows
- Sliding glass wall system
- Dedicated balcony and terrace
- Multi-floor design with option to add interconnecting stairs







FOR MORE INFORMATION CONTACT OUR LEASING TEAM

## **Trevor Kafoury**

Vice Chairman +1 503 499 0050 trevor.kafoury@colliers.com

## Al Kennedy

First Vice President +1 503 499 0053 al.kennedy@colliers.com ©2023 This document has been prepared by Colliers for advertising and general information only. Colliers makes no guarantees, representations or warranties of any kind, expressed or implied, regarding the information including, but not limited to, warranties of content, accuracy and reliability. Any interested party should undertake their own inquiries as to the accuracy of the information. Colliers excludes unequivocally all inferred or implied terms, conditions and warranties arising out of this document and excludes all liability for loss and damages arising there from. This publication is the copyrighted property of Colliers and /or its licensor(s). All rights reserved. This communication is not intended to cause or induce breach of an existing listing agreement.



THE OFFICES AT 11W

11th & Washington Portland, Oregon 97205